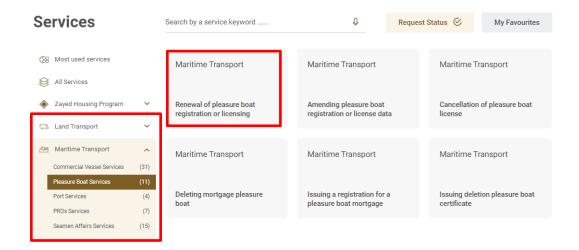
User Manual Renewal of pleasure boat registration or licensing

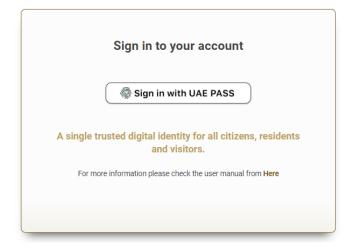
V 1.0

2023

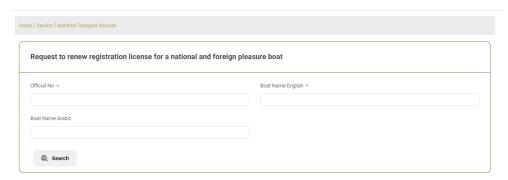
- 1. Open MOEI website: https://www.moei.gov.ae
- 2. From the home page, go to Services Directory, choose the category "Maritime Transportation" Then select the Sub category "Pleasure boat services". you can view the service Info or start the service immediately by clicking on Start Button



3. Then it will redirect you to the Login page, you can login by using UAE PASS.



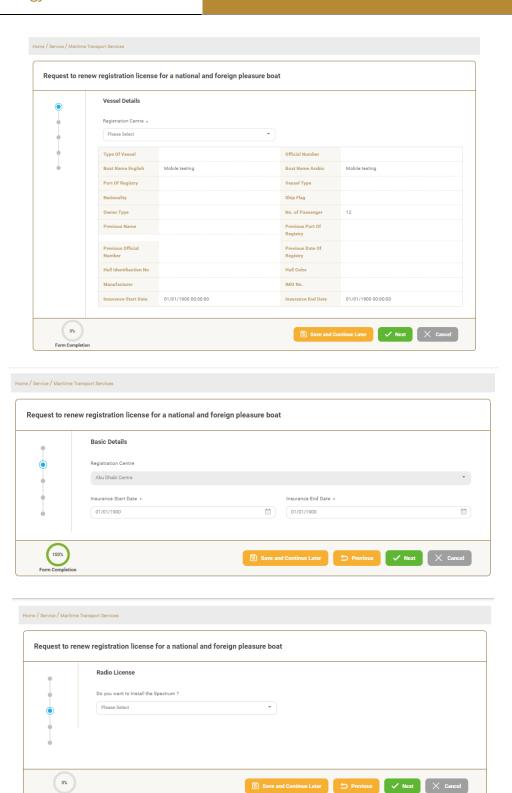
4. Add the "official Number" and "Boat Name in English" and click on search

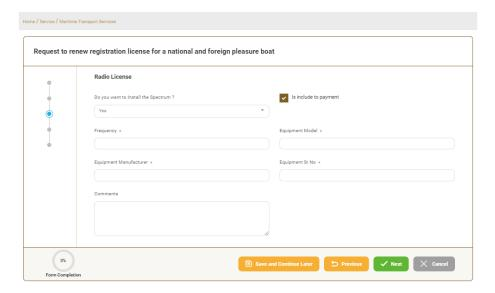


5. Select the required boat.

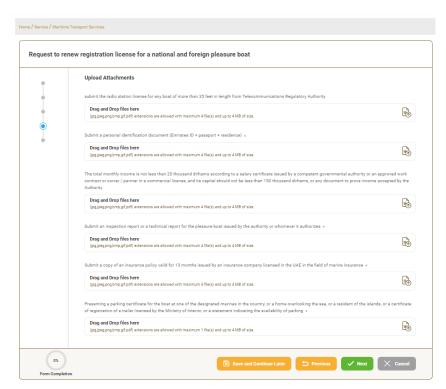


6. Fill the request required information.

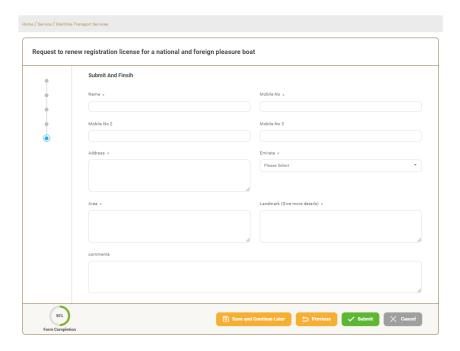




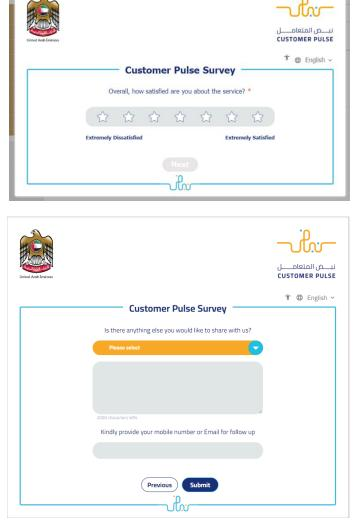
7. Upload the needed documents.



8. Submit the request by click on "Save and Continue Later" for saving as draft and if you want to send it to Ministry please click on "Submit".



9. Fill the satisfaction survey about the eService, when the following pop-up shows up:





10. After the application is approved by the ministry, you will receive the Certificate automatically via email. However, you can also view and download the certificate from

the end user dashboard through Request Status boxes Or My Application:

a. Click on the My Application as shown in the image below



b. for searching/filtering the requests based on Reference Number/Request Date/Service Name/Request Status:

